Decentralized Privacy-Preserving Proximity Tracing

Version: 10th April 2020.
Contact the first author for the latest version.

EPFL: Prof. Carmela Troncoso, Prof. Mathias Payer, Prof. Jean-Pierre Hubaux, Prof. Marcel Salathé, Prof. James Larus, Prof. Edouard Bugnion, Dr. Wouter Lueks, Theresa Stadler, Dr. Apostolos Pyrgelis, Dr. Daniele Antonioli, Ludovic Barman, Sylvain Chatel

ETHZ: Prof. Kenneth Paterson, Prof. Srdjan Capkun, Prof. David Basin, Dr. Jan Beutel, Dennis Jackson

KU Leuven: Prof. Bart Preneel, Prof. Nigel Smart, Dr. Dave Singelee, Dr. Aysajan Abidin

TU Delft: Prof. Seda Guerses

University College London: Dr. Michael Veale

CISPA: Prof. Cas Cremers

University of Oxford: Dr. Reuben Binns

University of Torino / ISI Foundation Prof. Ciro Cattuto

Executive Summary

This document proposes a system for secure and privacy-preserving proximity tracing (aka contact tracing) at large scale. This system provides a technological foundation to help slow the spread of the SARS-CoV-2 virus by simplifying and accelerating the process of notifying people who have been in contact with an infected person. The system design aims to minimise privacy and security risks for individuals and communities and guarantee the highest level of data protection.

The goal of proximity tracing is to determine who has been in close physical proximity to an infected person, without revealing the contact's identity or where this contact occurred. To achieve this goal, users continually run a smartphone app that broadcasts an ephemeral, pseudo-random ID representing the user and also record pseudo-random IDs observed from smartphones in close proximity. Whenever a patient is diagnosed for COVID-19, she can upload some anonymous data from her phone to a central server. This step should only be done with the approval of a health authority and the explicit permission of the individual. Before, all data remains exclusively on the user's phone. Other instances of the app can use the anonymous data from the server to locally compute whether the app's user was in physical proximity to an infected person and the risk that an encounter led to a propagation of the virus. In case the app detects a high risk, it will inform the user. Additionally, the system enables users to voluntarily provide information to epidemiologists, in a privacy-preserving manner, to enable studies of the evolution of the disease and to assist in finding better policies to prevent further infections.

The system provides the following security and privacy protections:

- **Ensures data minimization**. The central server only observes anonymous identifiers of infected people without any proximity information; health authorities learn no information (beyond when a user manually reaches out to them after being notified); and epidemiologists obtain minimal information regarding close contacts.
- **Prevents abuse of data**. As the different entities in the system receive the minimum amount of information tailored to their requirements, none of them can abuse the data for other purposes, nor can they be coerced or subpoenaed to make other data available.
- **Prevents tracking of non-infected users.** No entity, including the backend, can track *non-infected users* based on broadcasted ephemeral identifiers.
- **Graceful dismantling.** The system will organically dismantle itself after the end of the epidemic. Infected patients will stop uploading their data to the central server, and people will stop using the app. Data on the server is removed after 14 days.

We are publishing this document to seek feedback from a broad audience on the high-level design, its security and privacy properties, and the functionality it offers; so that further protection mechanisms can be added if weaknesses are identified. In particular, we seek feedback on the unlinkable design, as it presents overall better privacy properties. This document is accompanied by an overview of the data protection compliance of the design.

Changelog

10 April 2020

General:

- Fixed various typos
- Introduce the two designs early in Section 1

Designs:

- Removed two more mentions of using health care provider to do notification (response issues #52 & #106; Section 2, Interoperability, and Section 4.2)
- Fixed bug in unlinkable design to add correct value to the Cuckoo filter (response issue #77; Section 3, Decentralized proximity tracing)
- Clarify that the notification mechanism (content of the messages, how many repeats, etc.) needs to be further worked out. (Section 2, Notification of risk)
- Added local storage requirement (Section 2 and Section 3, Local storage of observed events)
- After consulting with epidemiologists we decided that a coarse time indication in days (instead of parts of days) provides sufficient granularity. (Updated throughout)
- Removed storing of auxiliary data with observed EphIDs from all designs as it is currently not required (Section 2, 3 and 5)
- Give concrete example of false positives for the Cuckoo filter (Section 3)

Security and Privacy analysis:

- Corrected suggestion that traffic analysis works against at-risk individuals. (Section 4.2)
- Clarified that in the unlinkable design it is also impossible to claim another user's EphID as one's own. (Section 4.3)

7 April 2020

General:

Numbered sections for easier referencing.

Goals and requirements:

- Clarify app sends notification (Section 2)
- Add detail about most relevant information for epidemiological analysis (Section 1.1)
- Add non-goals of the system (response issue #33, Section 1.1)

Previous design (renamed: Low-cost decentralized proximity tracing, in Section 2)

- Clarification on data sent to epidemiologists (Section 2, Epidemiologists)
- Slight tweak to design: send the day t explicitly when reporting an infected key SK_t, be clear that t is a global rather than local counter (Section 2, Setup)

- Added second operation point in scalability (Section 2, Scalability)
- Interoperability: added possibility of mobile network carrier, and changed hard coded to config file (response issue #26, Section 2, Interoperability)

Added alternative design (Unlinkable decentralized proximity tracing, in Section 3)

 Added a new design that: prevents broadcast of seeds, provides unlinkability between EphIDs, enables users to redact EphIDs that they do not want published

Security and Privacy analysis

- Clarified that no notification is automatically sent to the health authority (response issue #52)
- Added introduction to threat model (response issue #47, Section 4.1)
- Removed redacting mitigation from low-cost design (not possible due to hash chain)
- Added replay attack to create fake contacts on low-cost design (Section 4.3)
- Added security and privacy analysis of unlinkable design (Sections 4.2 and 4.3)
- Added comparison with both unlinkable design and low-cost design in the table (Section 5.4)

1. Goals and requirements

In this section we describe the goals of our proximity tracing system and its requirements. We also describe other potentially desirable goals that our design does not attempt to solve.

In the next sections we present two decentralized designs to perform proximity tracing in a privacy-preserving manner. One design is an extremely lightweight system at the cost of limited tracing of infected patients under very specific conditions. The other design provides extra privacy properties at a small increase in bandwidth.

1.1 System goals

1) Enable quick notification of contact people at risk and give guidance on next steps In Switzerland, the proximity tracing (also known as contact tracing) process is legally anchored in the Infection Protection Act and is carried out by the health authorities. Other countries have similar laws. The multi-stage procedure is time-consuming and requires a large number of trained personnel. Under the current process, an employee of the health authorities conducts an in-person interview with an infected person to trace her or his contact history and identify other people who are likely to have contracted a disease. However, this process is slow and the results incomplete as usually patients are often unable to recall without gaps all contacts over a period of days. Furthermore, random contacts (e.g., seat neighbours in public transport) cannot be identified and alerted.

Fortunately, most adults carry smartphones throughout the day, which opens the possibility of an app that can aid *health authorities* in their efforts to reduce the infection growth rate. The app should provide anonymous data that enables each phone to locally calculate whether the smartphone owner is at risk of having contracted a virus because they were in close proximity to an infected individual. The app should then provide a process by which at-risk users can be notified. We call the process that enables the app to learn whom to notify *proximity tracing*.

2) Enable epidemiologists to analyse the spread of SARS-CoV-2

Currently, there is a *lack of detailed data* on the spread of SARS-CoV-2. Epidemiologists are trying to understand the key factors in the spread of the virus. More precise and timely data would enable epidemiologists to improve their recommendations to policy makers and health authorities about the most important and effective measures during the containment phase of this and future pandemics.

The application should provide users with the possibility to **voluntarily share data with epidemiologists** and research groups to enable these groups to reconstruct the interaction graph among infected and at-risk users (referred to as a **proximity graph**). The information most relevant to the analysis carried out by epidemiologists is **relative timing information**: at which phase of the infection did a contact occur?

Out of scope goals

The app does not aim to provide these functionalities:

- Tracking infected patients: once infected patients report themselves, the app does not attempt to track them, nor does it provide a mechanism to ensure that they comply with medical orders. Recall that the goal of the app is to avoid asymptomatic users unknowingly spreading a disease. Diagnosed users are assumed to be responsible and take precautions if necessary to go into public, for instance to a doctor appointment. Therefore, we do not attempt to detect contacts with infected patients after their diagnosis nor do we attempt to detect or prevent misbehavior. The reason being that the gain in utility (one irresponsible person being under control) does not justify the loss of privacy for other well-behaved infected users. Moreover, this is not a location-tracking app and cannot determine when a user is "in public."
- Finding hotspots or infected users' trajectories: the app does not attempt to identify locations that have a concentration of infected people. This is a design decision. We limit the purpose of the application to the two goals specified above, which enable us to collect and process very little data. In particular it avoids collecting location data, which is highly sensitive and very difficult to publish in a privacy-preserving way.

1.2 System requirements

1) Functional requirements

To achieve the system goals outlined above, the application must fulfill these functional requirements:

- Completeness: The contact history is comprehensive regarding contact events.
- **Precision:** Reported contact events *must reflect* actual physical proximity.
- **Integrity:** Contact events corresponding to at-risk parties are **authentic**, i.e., users cannot fake contact events.
- Confidentiality: A malicious actor cannot access the contact history of a user.
- Notification: At-risk individuals can be informed.

2) Respect and preserve digital right to privacy of individuals

It is of paramount importance that any digital solution to enhance proximity tracing **respects** the privacy of individual users and communities and complies with relevant data protection guidelines such as the European General Data Protection Regulation (see <u>EDPB Statement on GDPR and COVID-19</u>). The GDPR does not stop the use of data for public health, particularly in times of crisis, but it still imposes a binding obligation to ensure that 'only personal data which are necessary for each specific purpose of the processing are processed' (art 25). It is therefore a legal requirement to consider, particularly in the creation of systems with major implications for rights and freedoms, whether such a system could be technically designed to use and retain less data while achieving the same effect. To this end, an application must minimize the amount of data collected and processed to avoid risks for

individuals and communities, and it should reveal only the minimum information truly needed to each authorized entity.

Furthermore, a common concern with systems like these is that the data and infrastructure might be used beyond its originally intended purpose. Data protection law supports the overarching principle of 'purpose limitation' — precluding the widening of purposes after the crisis through technical limitations. Such assurances will likely be important to achieve the necessary level of adoption in each country and across Europe, by providing citizens with the confidence and trust that their personal data is protected and used appropriately and carefully. Only applications that do not violate a user's privacy **by design** will be widely accepted.

The system should provide the following guarantees:

- Data use: Data collection and use should be limited to the purpose of the data collection: proximity tracing and proximity graph reconstruction. This implies that the design should avoid collecting and using any data, such as for example geolocation data, that is not directly related to the task of detecting a close contact between two individuals.
- Controlled inference: Inferences about individuals and communities, such as information about social interactions or medical diagnosis, should be controlled to avoid unintended information leakage. Each authorised entity should only be able learn the information strictly necessary to fulfill the functional requirement.
- **Protect identities:** The system should collect, store, and use anonymous or pseudonymous data that is not directly linkable to an individual's identity where possible.
- **Erasure:** The system should respect best practices in terms of data retention periods and delete any data that is not relevant.

3) Fulfill the scalability requirements posed by a global pandemic

SARS-CoV-2 is rapidly spreading across the globe due to the free movement of people across national borders and continents. As a core principle of free democracies, after the current confinement measures end, free movement should resume. Proximity tracing must support free movement across borders and scale to the world's population.

The system should give the following guarantees:

- Scalability: The system scales to billions of users.
- Interoperability: The system works across borders and health authorities.

4) Feasibility under current technical constraints

There is an urgency to not only design but *implement* a digital system that simplifies and accelerates proximity tracing in the near future. This mandates a system design that is *mindful of the technical constraints* posed by currently available technologies.

• No reliance on new breakthroughs: The system should, as far as possible, only use techniques and methods readily available at the time of development and avoid

- relying on new breakthroughs in areas such as GPS localisation or Bluetooth distance measurements.
- **Widely available hardware**: The goal of high adoption of proximity tracing can only be achieved if both server- and client-side applications can run on widely available smartphones and server hardware.

2. Design 1: Low-cost decentralized proximity tracing

We propose a privacy-friendly, decentralized solution that reveals minimal information to the backend server. To facilitate proximity tracing, smartphones locally generate *ephemeral identifiers* (Ephids) and broadcast them via Bluetooth Low Energy advertisements. Other smartphones observe these Ephids and store them together with the duration and a coarse indication of time (e.g., "April 2"). See Figure AA.

The proximity tracing process is supported by a backend server that shares infection information with the app running on each phone. This backend server is trusted to not add or remove information shared by the users and to be available. However, it is *untrusted with regards to privacy (i.e., collecting and processing of personal data)*. In other words, the privacy of the users in the system does not depend on the actions of this server. Even if the server is compromised or seized, privacy remains intact.

When patients are diagnosed with SARS-CoV-2, they will be authorized by national health authorities to publish information. Then, they will instruct their phones to upload to the backend a compact representation of their EphIDs for the infectious period. The backend stores these *compact representations*. Other smartphones periodically query the backend for this information and reconstruct the corresponding EphIDs of infected patients locally. If the smartphone has stored a record of any of these infected EphIDs, then the smartphone's user has been in contact with an infected person and the smartphone computes the owner's risk score. If this score is above the threshold the smartphone initiates a notification process.

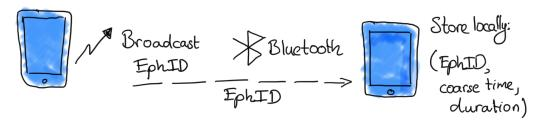


Figure AA: Processing and storing of observed EphIDs.

Setup

Generating a key. Let t be the current day (e.g., indexed by some fixed starting point for the system). Smartphones generate a random initial daily key SK_t for the first day t.

Creating ephemeral IDs (EphIDs)

EphID Constraints. Given the completeness requirement, it is necessary that smartphones can observe and record as many EphIDs as possible. This precludes the use of connection-based communication between smartphones, as establishing connections limits the amount of exchanges of EphIDs. Instead, we rely on Bluetooth Low Energy beacons. These beacons' payload is 16 bytes, which technically limits the size of our system's EphIDs.

EphID Generation. Smartphones generate a stream of secret day keys SK, by computing

```
SK_{+} = H(SK_{+-1}),
```

where H is a cryptographic hash function. The smartphone will use the secret key SK_t during day t to generate EphIDs.

Smartphones locally generate $EphID_is$ to use during day t as follows. Let t be the current day, and n the number of distinct EphIDs we must generate for that day. Then the smartphone computes

```
EphID_1 \mid | \dots | | EphID_n = PRG(PRF(SK_+, "broadcast key")),
```

where PRF is a pseudo-random function (e.g., HMAC-SHA256), "broadcast key" is a fixed and public string, and PRG is a stream cipher (e.g. AES in counter mode) producing n + 16 bytes, which we split into 16-byte chunks to obtain the n ephemeral Bluetooth identifiers EphID of the day.

Smartphones pick a random order in which to broadcast the EphID during the day. Each EphID is broadcast for (24 * 60) / n minutes.

Local storage of observed EphIDs and keys SK,

Smartphones locally store each observed EphID together with the corresponding proximity, duration, and a coarse time indication (e.g., "April 2"). See Figure AA. Besides, each device stores the keys SK_t it generated during the past 14 days. This parameter, which defines the maximum period for which any data (both observed and generated EphIDs) are stored on the device is a system parameter and is determined by guidance from health authorities.

A single entry requires around 32 bytes. Given a very conservative estimate of 140k different observations over the course of 14 days (i.e., 100 people observed per epoch), this would require around 4.2 MB.

Decentralized proximity tracing

The decentralized proximity tracing process requires the participation of infected patient's smartphones, all other smartphones, the backend, and the health authority. The backend acts **solely** as a communication platform and does not perform any processing.

The health authority is responsible for informing patients of (positive) test results, authorizing uploads from phones to the backend, and determining the contagious window, i.e., during what time the patient was contagious and might have infected others. Epidemiologists estimate that the contagious window starts 1 to 3 days before the onset of symptoms. The start of the contagious window determines for which time frame phones upload information.

For safety reasons, health authorities often notify patients by phone about positive test results. Therefore we propose that when administering the test, health authorities provide the patient with an inactive authorization code. If the test is positive, health authorities activate the authorization code, and contact the patient to inform them of the result and ask them to start the proximity tracing process.

Once the health authority has authorised the proximity tracing for an infected individual (Figure PT, step 1), the patient instructs their phone to send to the backend the key SK_t and the day t corresponding to the first day in which the app user was considered to be contagious (Figure PT, step 2). Note that given the key SK_t , everyone can compute all ephemeral identifiers EphID used by the infected patient starting from the corresponding day t by repeating the process described in "EphID generation" above.

After reporting their current SK_t and day t, the smartphone of the infected patient picks a new completely random key.

Periodically, the backend sends the pairs (SK_t , t) of infected patients to all other smartphones in the system (Figure PT, step 3). If an update is needed, it can also send to the smartphones the latest risk-scoring algorithm parameters provided by the health authority. Each smartphone uses this pair to reconstruct the list of EphIDs of an infected person for each day t' and checks if it has observed any of these EphIDs on day t' in the past (i.e., before the corresponding key SK_t was published). Limiting the checks to a single day ensures more efficient lookups, and limits relay attacks in which malicious users redistribute captured EphIDs. If so, the smartphone owner may be at risk. The smartphone uses the risk-scoring algorithm with its local records corresponding to the infectious EphID, to determine the owner's risk score. See Figure PT step 4.

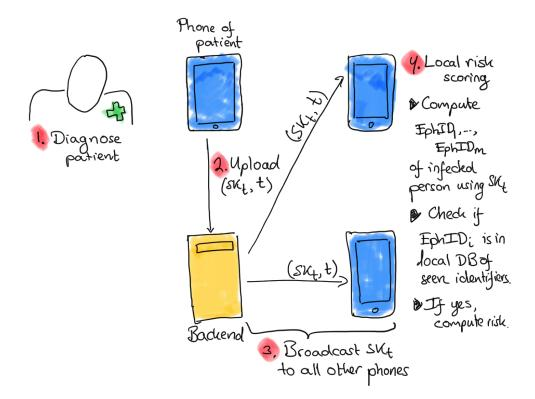


Figure PT: proximity tracing process.

Notification of risk

If the risk score computed in the previous step is below a threshold determined by the health authority, the smartphone does nothing. Otherwise, the smartphone displays a notification that the user has been in close proximity to an infected patient. The notification advises the user on what to do and where to find more information. The details of the messages displayed, including the rate of repeated notifications and its content, need to be designed in close collaboration with health authorities and mental health experts.

Interoperability

To enable interoperability between countries, the smartphone records the countries that a user has visited. This can either happen automatically, in the background, based on GPS location data, Mobile carrier data, or through a manual entry by the user (e.g., if GPS was not available or inaccurate). To learn if a user has been in contact with an infected patient, the phone regularly requests data (containing (SK_t , t) pairs from infected users) from the backend services of all visited countries. The addresses of these backends can be added to a config file in the app that can be easily updated if these addresses change. In case of a positive diagnosis, the smartphone uploads its own pair (SK_t , t) to the backends of all visited countries.

When the smartphone determines its owner has a high risk score, it notifies the owner as before.

Sharing data with epidemiologists

When installing the app, users are asked if they want to opt-in to data sharing with epidemiologists. The data sharing is strictly limited to cases where there has been a contact with an infected person. No data is shared if there has never been a contact to an infected person. However, if users opt-in, the app will regularly (e.g., every day) upload fixed-size dummy data to the epidemiologists to defeat traffic analysis.

After a patient receives a notification that they are at risk, the app again prompts users to confirm their permission to share data with epidemiologists. If permission is given, at the next transmission time, the app sends to a selected research center *anonymous* data about contact events the user had *with each infected individual* over the past period. Infected individuals are represented by their keys SK_+ .

For each infected contact person, the user uploads a tuple consisting of a tag (boolean value) indicating if the user herself has been tested positive, the SK_{t} of the contact and metadata about the encounters. This metadata includes the number of encounters the user had with the infected individual and relative timing information about each encounter, i.e. during which phase of the infectious period the contacts occurred. Time is reported as the number of days *relative to the onset of symptoms* (or an estimate in case there were no symptoms), i.e., relative to the corresponding day t that the infected patient has reported to the health official. This information is enough for epidemiologists to build the first degree contact graph needed for their analysis.

No location or precise timing information about contact events will ever be shared. The data submitted enables epidemiologists to study the *proximity graph around an infected individual* and to understand which circumstances and encounters led to an infection. However, it does not reveal any information about other encounters the user has had with non-infected people.

Scalability

The decentralized design scales very well. For each infected user, the backend needs to store a 32-byte key and a 2-byte day counter for the duration of the infectious window. Storage cost at the backend is therefore not a problem. Throughout the day, smartphones download the 32-byte keys and 2-byte day counters of newly diagnosed patients. This data is static, and can therefore be effectively served through a content delivery network.

Smartphones download a very small amount of data every day. For 40.000 (approximately the cumulative of 5 European countries at their contagion peak) new infections per day, smartphones download 1.30 MB each day. For a smaller country such as Switzerland with 2.000 infections a day (at the contagion peak), smartphones need to download 66 kB each day. They require a few seconds of computation time to regenerate the ephemeral keys EphID, and to check if they are included in the local list of observed EphIDs.

3. Design 2: Unlinkable decentralized proximity tracing

In this section we present a variant of the low-cost design from the previous section that offers better privacy properties at the cost of larger volume of downloads to smartphones. In this design, there is no need to disseminate a public list of the keys corresponding to infectious individuals. Instead, the ephemeral identifiers of infectious individuals are hashed and stored in a Cuckoo filter, which is then distributed to users of the system.

This design offers several advantages over the earlier proposal. It prevents malicious users from linking the ephemeral identifiers of infectious individuals, enables infected users to redact their identifiers corresponding to sensitive locations or times, and supports flexible time periods in which users are considered infectious.

Setup

No setup is needed.

Generating ephemeral IDs

Smartphones generate the ephemeral Bluetooth identifier $EphID_t$ for epoch t as follows. The smartphone draws a random 32-byte per-epoch seed $seed_t$ and sets:

```
EphID_t = TRUNCATE128 ( H ( seed_t ) ) ,
```

where ${\tt H}$ is a cryptographic hash function, and ${\tt TRUNCATE128}$ truncates the output to 128 bits. Smartphones store the seeds corresponding to epochs in the last 14 days. They delete older seeds.

Local storage of observed EphIDs

For each observed EphID the smartphone stores contact events:

- The hashed string H (EphID||t), where H is a cryptographic hash function,
- The proximity.
- The duration,
- And a coarse time indication (e.g., "April 2").

We include the epoch t in the hash to ensure that replaying an EphID outside the epoch in which it was originally broadcast can never cause a fake at-risk event (regardless of whether the EphID corresponds to a person who is later marked as infected).

A single entry requires around 48 bytes. Given a very conservative estimate of 140k different observations over the course of 14 days (i.e., 100 people observed per epoch), this would require around 6.4 MB of local storage.

Decentralized proximity tracing

When patients are diagnosed, they upload a representation of the EphIDs produced by the smartphone during the infectious window. Unlike the initial, low-cost approach, the patient first has the option to **redact** their identifiers, by choosing the set of epochs T for which the patient wants to reveal their identifiers. For example, the patient may want to exclude

Monday morning and Friday night. The phone then uploads the set $\{(t, seed_t)\}$ for all epochs t in T.

Periodically (e.g., every 4 hours), the backend creates a new Cuckoo filter \mathbb{F} and for each pair (t, seed,) uploaded by an infected patients it inserts

```
H ( TRUNCATE128 ( H ( seed_+ ) ) || t)
```

into the Cuckoo filter F, i.e., the hashed string $\texttt{H}(\texttt{EphID} \mid \mid \texttt{t})$ where $\texttt{EphID} = \texttt{TRUNCATE128}(\texttt{H}(\texttt{seed}_\texttt{t}))$ as above. It then sends this filter to all smartphones in the system.

Each smartphone uses this filter $\mathbb F$ to determine if its user has been in contact with an infected person. To this end, the phone takes all the recorded hashes and checks if they are included in the filter $\mathbb F$. If so, the smartphone user may be at risk. The smartphone computes the user's risk score by applying the risk-scoring algorithm to the local records corresponding to identifiers included in the filter $\mathbb F$. Cuckoo filters have a low, but non-zero, probability of false positives, that is reporting that they contain an element that was not in the input set. In order to avoid unnecessarily alarming users, we select the parameters of the Cuckoo filter such that false positives are highly unlikely to occur even with heavy usage of the system over a number of years. In the scalability numbers below, we configure the filter to produce one false positive in a million users over a period of 5 years.

The use of a Cuckoo filter hides the set of ephemeral identifiers belonging to infected individuals from the general public. The system uses a Cuckoo filter in conjunction with inputs that are obtained from cryptographic hashes of random values (the seeds, concatenated with timestamps). The inputs to the filter are sparse amongst the set of all possible inputs (128-bit strings). These two factors makes enumeration attacks against the filter an unattractive attack vector for adversaries, while still making it possible for users who have observed particular ephemeral Bluetooth identifiers to check for their inclusion in the filter. Attacks that attempt to reverse the filter and directly recover inputs from values held in the filter do not result in exposure of ephemeral IDs because of the extra layer of hashing that is performed on ephemeral IDs before entering them into the filter.

Notification of risk and interoperability

Same as the low-cost approach.

Sharing data with epidemiologists

[Note: we are actively discussing with epidemiologists if the data provided by this design is sufficient to achieve their objectives]

As in the low-cost design: users have to opt-in explicitly to share data with epidemiologists. This sharing is limited to cases where the user has been in contact with an infected person. If users opt-in, the app will regularly (e.g., every day) upload fixed-size dummy data to the epidemiologists to defeat traffic analysis.

After a patient receives a notification that they are at risk, the app prompts users to confirm their permission to share data with epidemiologists. If permission is given, at the next transmission time, the app sends to a selected research center *anonymous and aggregated* data about contact events the user had with infected individuals.

The app sends to the server a tag (boolean value) indicating if the user herself has been tested positive, and a list of the *number of unique infected* EphIDs observed during each day of the past 14 days.

As in the low-cost design: no location or precise timing information about contact events will ever be shared.

Scalability

This design requires more bandwidth and storage. The backend needs to store cuckoo filters containing the hashed identities of infected people during an infectious period. Smartphones regularly download new cuckoo filters containing the latest hashed identities of patients. This data is static, and can therefore be effectively served through a content delivery network. The computational cost on the phone is likely smaller, as phones only need to do one lookup per stored identifier per cuckoo filter sent by the backend.

Smartphones download a manageable amount of data every day. We assume that the contagious window of infected patients is on average 5 days. For 40.000 new infections per day (approximately the cumulative total of 5 European countries at their contagion peak) smartphones then need to download 110 MB each day. For a smaller country, such as Switzerland, with 2.000 infections a day (at contagion peak), smartphones need to download 5.5 MB each day (assuming a 14 day history). The computation time to check if the previously observed identifiers are contained in the new cuckoo filter is negligible.

4. Security and privacy considerations

4.1 Threat model

In this section we describe the potential attackers that we assume when carrying out our security and privacy analysis. For each of these attackers we describe their capabilities and what kind of risk they pose for the system. In the next section, we analyze the security and privacy of the system with respect to these adversaries.

Regular user. A typical user of the system that is assumed to be able to install and use the application by navigating its user interface (UI). They will exclusively look at information available via the app UI to infer private information about other users.

Tech-savvy user (Blackhat/Whitehat hacker, NGOs, Academic researchers, etc.).

This user has access to the system via the mobile App. Can set up (BT, WiFi, and Mobile) antennas to eavesdrop locally. Can decompile/modify the app. Can have access to the backend source code.

- (Whitehat hacker) Will investigate the App code, the information in the phone, and will look at what information is exchanged with the server (using an antenna or software installed on the phone, e.g., <u>Lumen</u>) or broadcast via Bluetooth (passive).
- (Malicious) Can DOS the system (targeted or system-wide), deviate from protocols, and actively broadcast Bluetooth identifiers.

Eavesdropper (Internet Service Provider, Local System administrators, Bluetooth sniffer). Can observe network communication (i.e., source and destination of packages, payload, time) and/or Bluetooth BLE broadcast messages.

- (Network adversary) Can use observed network traffic to attempt to determine the state of a user (e.g., whether they are at-risk, infected, etc.)
- (Local Bluetooth BLE Sniffer) Can observe local Bluetooth broadcasts (possibly with a big antenna to cover a wider area) and try to trace people.

It should be noted however that in many instances, for individuals or companies to use data in this way, such as to collect data about passers-by to try and estimate their infection status based on the announced identifiers, will fall foul of a range of existing national and European laws around data protection, ePrivacy and computer misuse.

Health authority. Receives information about infected people as part of their normal operations to diagnose patients. The health authority learns information about at-risk people only when these at-risk people themselves reach out to the health authority (e.g., after receiving a notification from their app).

Epidemiologists. Receive and analyse data about interactions between infected and at-risk users. Epidemiologists and related research groups are not in direct contact with app users and data is shared with them on a voluntary basis. They are mainly interested in learning the proximity graph around an infected user but can combine background knowledge about individual users with the inferred graph data to learn more about infected and at-risk users.

Backend. Can access all data stored at the servers. Moreover, the backend can query data from the mobile app in the same way that it would do during normal operations (in our system, it can only send). They could also change the code of their backend software and the code of the mobile apps. We assume they will not modify the mobile app because doing so would be detectable. They can combine and correlate information, request information from apps, combine with other public information to learn (co-)location information of individuals.

State-level adversary (Law enforcement, intelligence agencies). Has the combined capabilities of the tech-savvy user and the eavesdropper. In addition, a state-level adversary can obtain subpoenas that give them the capabilities of the health authority, epidemiologists or the backend. Their goal is to obtain information about the population or to target particular individuals. They may be interested in past information, already stored in the system, or future information that will enable them to trace target individuals based on observed EphIDs.

Unlimited-budget adversary. An adversary with an unlimited budget, e.g., large organizations and (foreign) nation states, have the capabilities of tech-savvy users, but can deploy these at a much larger scale. Additionally, such an adversary might be able to gain control over the project's infrastructure such as the backend. The goals of this adversary might be to learn information about the population or individuals (cf. a state-level adversary) or to disrupt the proximity tracing system, resulting in a form of denial of service. One form of disruption is to try cause a sizable part of the population to receive fake at-risk notifications by deploying antennas in public locations (e.g., airports, train stations, shopping malls, or parliament buildings) and relaying messages far and wide. This relay attack increases the chances of "at risk" contacts for the targeted population because their phones will perceive proximity where there is none.

4.2 Privacy

Privacy concerns

Global interaction graph. The global interaction graph reflects the social relationships of all users in the system. A labelled edge indicates an interaction between two adjacent users at a specific time. Knowledge of this graph is not necessary for proximity tracing nor for analyzing the spread of SARS-CoV-2. Therefore, *no party* needs to learn the global interaction graph. Only the relevant subset of this graph, such as for example the proximity graph (below), should be revealed to the authorised entities.

Proximity graph. The proximity graph is a subset of the global interaction graph. It encodes contacts between infected users and others individuals. Every edge is adjacent to at least one infected patient. Edges can be labeled with coarse-grained timing information (e.g., "contact on the 4th of April"). This information is *essential for epidemiologists* but not for any other party in the system.

Infected individuals. Only the individuals themselves, and the health authority, need to know that they are infected with SARS-CoV-2. No other parties in the system need to learn this information. In particular, infected users do not need to know which of the individuals they have been in contact with are infected.

At-risk individuals. At-risk individuals are people that have recently been in contact with somebody who has been infected with SARS-CoV-2. At-risk individuals need to know that they are at risk so that they can take appropriate measures. No other parties in the system need to know this information.

Location traceability. To perform proximity tracing or to analyze the virus' spread, location traces are not required, e.g. GPS coordinates. Therefore, no party in the system needs to have access to them, or be able to easily trace individuals based on the Bluetooth BLE signals that the apps broadcast.

Privacy analysis of low-cost design

Interaction graph. The system does not reveal any information about the interaction between two users to any entity other than the two users themselves. The EphIDs revealed by infected users do not allow any inference about the people they have been in contact with. The system thus prevents any one party from learning the interaction graph.

Proximity graph. By construction, the proximity graph (containing interactions between infected patients and other users) is only revealed to epidemiologists, with the specific, separate consent of a user, and not to any other party.

Location traceability. In our low-cost design the EphIDs of all users are perfectly unlinkable, and only the smartphone that generated them knows the corresponding keys SK_t . When the phone's owner is diagnosed with SARS-Cov-2, the phone publishes to the backend the key SK_t corresponding to the first infectious day. After disclosing this information, the phone will generate a new key at random. Given this key SK_t , all corresponding EphIDs of the infected person are linkable during the infectious period.

As a result, tech-savvy users, eavesdroppers, and state-level adversaries can *locally* track infected patients during the (earlier) window in which the identifiers broadcasted via Bluetooth are linkable. To do so, the attacker uses strategically placed Bluetooth receivers and recording devices to receive EphIDs. The app's Bluetooth broadcasts of non-infected people and infected people outside the infectious window remain unlinkable.

At-risk individuals. The keys revealed to the server by infected people *are independent of* their contacts, i.e., the people they interacted with. They therefore do not give any information about people at risk.

Smartphones locally compute at-risk status and notify their users.

If the user consents, the smartphone uploads anonymized data about the user's encounters with infected individuals to epidemiologists. However, the information shared does not include the submitter pseudonym and does not allow linking contact events to identities. This enables epidemiologists to study the spread of the virus through the proximity graph.

Infected individuals. Any proximity tracing mechanism that informs a user that he/she has been in contact with an infected person inherently reveals a piece of information to the person at risk: one of the people they interacted with has been infected. For the purpose of this analysis we will divide these people into three categories:

- Close individuals: Family, friends, or colleagues with whom the at-risk individual spends long periods of time. If these people are infected, they will inform the at-risk user personally about their infection if they have spent time together. It is common practice that the authorities ask COVID-19 patients to notify any contact person at risk they remember.
- Routine-sharing individuals: People who share an activity with the at-risk individual such as riding a bus every day, supermarket tellers, etc. Infected individuals in this group will likely not remember having been in contact with them and therefore will not (and can not) notify the at-risk individual.
- Anonymous individuals: People that the user sees sporadically. These people cannot be re-identified as their identities are unknown to the at-risk individual. They are therefore out of the scope for this analysis.

As close individuals will reveal themselves, there is no extra information that an at-risk individual can gain about the infection status of this group by exploiting the app. Anonymous infected people cannot be identified, so their privacy is also not at stake. In the remainder of this analysis we thus focus on routine-sharing individuals.

First, and foremost, the app in normal operation does not reveal to users anything about the EphIDs downloaded from the backend. Therefore, a curious user, who only uses the standard interface of the app, cannot learn who is infected. As this user does not perform further actions, they cannot obtain any further information about who is infected other than the information provided to them through app notifications, or by infected individuals themselves.

On the other end, a proactive tech-savvy person can abuse **any** proximity tracing mechanism to narrow down the group of individuals they have been in contact with to infected individuals. To do so they must, 1) they keep a detailed log of who they saw when. 2) they register many accounts in the proximity tracing system, and use each account for proximity tracing during a short time window. When one of these accounts is notified, the attacker can link the account identifier back to the time-window in which the contact with an infected individual occurred. The attacker can correlate this information with the detailed log to narrow down who in their list of contacts is now infected. This attack **is inherent to any proximity-based notification system**, as the adversary only uses the fact that they are notified together with additional information gathered by their phone or other means.

In the decentralized system, tech-savvy adversaries can make this inference without having to create multiple accounts. To determine when they interacted with an infected individual, they **proactively modify the app** to store detailed logs of which <code>EphID</code> they received and when, and cross reference this list with the <code>EphIDs</code> they computed for each infected person. They then correlate these infection times with their log of who they saw when as before.

Tech-savvy users can also attempt a retroactive attack in which they attempt reidentification based on linkage, without the need to collect additional information in advance. The retroactive attacker only uses information stored by the app and auxiliary knowledge about the whereabouts of routine-sharing individuals during the infectious period. The data stored in the app provides coarse timing information when a specific \mathtt{EphID} has been observed (e.g., per day). A tech-savvy at-risk user could leverage this information to single out an infected individual based on matching observed \mathtt{EphIDs} to the background knowledge about whom the at-risk user was with during this time window. A combination of multiple time windows might be enough to uniquely identify whom the infected \mathtt{EphIDs} belong to. However, since smartphones broadcast the daily set of \mathtt{EphIDs} in random order, the attacker cannot use the published keys $\mathtt{SK}_{\mathtt{t}}$ to narrow down this coarse time-window. This decreases the likelihood that she will be able to successfully identify the infected individual in her contact list.

Furthermore, an adversary operating its own BLE equipment from a single location can collect ${\tt EphIDs}$ within 20-100m range, depending on the phone output power and environment. When combining this list with the ${\tt EphIDs}$ that can be computed from the ${\tt SK}$ downloaded to the phone, an adversary could estimate the percentage of infected people in a small radius of 50m. If in addition, the adversary has a camera, he can capture images and potentially re-identify those people.

The pattern associated with the upload of identifiers to the server would reveal infected users to network eavesdroppers (ISP, curious WiFi provider) and Tech-savvy adversary. If these adversaries can bind the observed IP to a more stable identifier such as an ISP subscription number, then they can de-anonymize the infected user.

Summary. For an adversarial at-risk user to learn which infected individuals they have been in contact with, the following conditions must all be met:

- An adversary has to have access to a fine-grained log of who they have seen when and where.
- An adversary has to either modify the application to store fine-grained time measurements alongside each observed EphID or rely on the coarse time window given by the unmodified implementation
- The adversary and the infected individual must be alone for a long enough duration.
- If there are other people around, whether they are running the app or not, the adversary cannot be certain of who is the infector unless the adversary sees this infector in a large enough number of epochs.

Note that if, in addition to these conditions, the adversary can use multiple phones (or mimic using multiple phones by registering for contact-tracing multiple times), then this adversary can identify the infector **regardless of the design of the proximity tracing system.**

We stress that in any case, having been close to an infected person is not a proof of causality regarding an infection. Moreover it is worth noting that reidentifying individuals and inferring their health status as a private entity without their permission would likely violate data protection law and, potentially, computer misuse law, which would further increase the cost and risk of undertaking this attack.

Mitigations. In the current setting, tech-savvy users can download and analyze the data of infected IDs.

Another possible mitigation is the use of local trusted execution environments (TEEs) that, on each phone download and decrypt the list of infected EphIDs and compute the local risk scores by cross referencing the list of infected EphIDs with the collected beacons, and returning a risk-score to the app. Instead on the phone, the user could also delegate this functionality to a TEE that she explicitly trusts. Modern phones are equipped with TEE functionality and TEEs are already used to harden smartphone kernels against attacks and to store cryptographic keys. TEEs require buy-in from mobile platform providers (Apple, Google) and, for Android, the device manufacturers (Samsung, Huawei, etc.). The TEEs are well protected and hard to attack even for tech-savvy users. While it is not impossible to leak this information, it is unlikely. We think such a mitigation is worthwhile in a later version of the proximity tracing system to further increase privacy guarantees. Other mitigation techniques could include the use of Private Information Retrieval and Private Set Intersection techniques.

Such technical measures as well as non-technical measures (e.g., banning modified applications from the market) could be introduced in case that the identification of infected individuals would become a threat to the system operation and to the involved users. The introduction of such measures depends on the overall risk assessment.

Furthermore, the transmit power of BLE beacons needs to be reduced in order to limit exposure and risks related to eavesdropping attacks.

Finally, we note that if a small, extremely cautious portion of the population is concerned with these attacks and decides not to participate, this will not greatly impair the effectiveness of the deployment. As long as a large portion of the population runs the app, the number of at-risk identifications will be large enough to significantly reduce the rate of infections.

Privacy analysis of unlinkable design

The privacy of the unlinkable design is slightly better than that of the low-cost design. The design provides the same level of protection for the interaction graph (nobody learns it) and the proximity graph (only epidemiologists learn it). We address the remaining differences point by point.

Location traceability. In this unlinkable design, the EphIDs remain unlinkable for all users against a local attacker. This unlinkability also holds for infected patients, so long as the

server is honest. However, if the server is malicious, then it can infer which ephemeral identifiers belong to an infected user through timing information or other metadata created when their ephemeral identifiers are uploaded to the server.

At-risk individuals. The seeds revealed to the server by infected people in the unlinkable design *are independent of* their contacts (the people they interacted with). Hence, they do not give any information about people at risk.

The rest of the analysis is the same.

Infected individuals. Determining the infection status of individuals is slightly more difficult in the unlinkable design because a local attacker cannot use the linkability of EphIDs of infected patients to narrow down the identity of an infected patient.

Tech-savvy adversaries can still make inferences about infected patients by again modifying the app to record which EphID they receive when. They can then use the downloaded filters to determine which of these EphIDs correspond to an infected person and correlate their infection times with an external log of who they saw and when. However, they do not know if EphIDs from different epochs correspond to the same infected person or different people.

As a result of this unlinkability, estimating the percentage of infected people using BLE equipment operating from a single location is more difficult. The adversary can receive all ${\tt EphIDs}$ within 20-100m range. But because of unlinkability, the adversary cannot deduplicate ${\tt EphIDs}$ that are later revealed to belong to an infected person: the adversary never learns whether they belong to the *same* infected person or not. This makes estimating a percentage of infected people much harder. The attacker either needs to mount an antenna at a location where people only pass a fixed number of times a day, or use video recording to do deduplication.

Retroactive attacks in the unlinkable design are equally difficult. The phone only stores coarse time information, and while the hashed identifier contains the exact epoch in which it was received, this information cannot be recovered because the high-entropy input EphID is unknown.

The unlinkable design enables infected individuals to redact periods of time that they consider sensitive and for which they prefer not to disclose their contacts. This can alleviate concerns in a close-knit or small community in which users may be afraid that community members learn about infections via the app, instead of informing the affected individuals in person.

4.3 Security

Security concerns

Fake contact events. A fake contact event could make a person believe that they are at-risk, even though they have never been in contact with an infected person. Attackers

could try to generate such fake contact events. Especially unlimited-budget adversaries can cause large-scale fake contact events by relaying and broadcasting EphIDs widely.

Suppressing at-risk contacts: There is a risk that either an infected person or the backend server could prevent other individuals from learning they are at risk, e.g., by modifying the app's local storage. This violates the integrity of the system and would lead to an increased health risk for contact people who rely on the system to alert them.

Prevent contact discovery: A malicious actor could disrupt the system, e.g. by jamming Bluetooth signals, and prevent contact discovery.

Security analysis of low-cost design

Fake contact events. Fake contact events cannot be completely avoided. A malicious tech-savvy user can always use a large antenna to artificially increase their broadcast range. If the broadcasted identifiers belong to a (later) infected person, then any recipient will conclude that they are now at risk.

An attacker can record an individual's ephemeral identifier and broadcast it to victims at a different location and/or time, as long as it is relayed on the same day. If that individual is later confirmed as infected, the victims will incorrectly believe they are at risk. We note that any design is vulnerable to "online" relay attack where the attacker relays Bluetooth broadcasts in real-time. However, such an online attack requires a larger budget.

An attacker could be motivated to claim another user's EphID as their own and report that it should be marked as infectious. This is prevented in the low-cost design by requiring users to upload the keys SK_t from which their EphIDs are derived. As these EphIDs are derived from the key using a cryptographic hash function and a pseudo-random function, an attacker cannot learn another user's key by observing their broadcasts.

Suppressing at-risk contacts. Hiding at-risk contacts is possible in any proximity tracing system. Infected users can choose to not participate at all; to temporarily not broadcast Bluetooth identifiers, or not to upload their data once diagnosed.

Prevent contact discovery. Any proximity tracing system based on Bluetooth low energy is susceptible to jamming attacks by active adversaries. Such jamming attacks will cause the normal recording of EphIDs to stop working, hence preventing contact discovery. This is an inherent problem of this approach.

Security analysis of unlinkable design

The unlinkable design has the same security properties as the low-cost design with respect to suppressing at-risk contacts and preventing contact discovery.

Fake contact events. In the unlinkable design, ephemeral identifiers are cryptographically linked to the *epoch* in which they are broadcast. To create fake at-risk events, the attacker

must therefore receive and rebroadcast EphIDs within the same epoch. Such an "online" relay attack is unavoidable in location tracing systems based on connectionless Bluetooth broadcasts.

As in the low-cost design, the EphID generation protocol of the unlinkable design prevents an attacker from claiming another user's EphID as their own. To do so, an attacker would have to be able to infer a user's seed $seed_t$ from their broadcast identifier which is not possible.

5. Comparison with centralized approach

5.1 A centralized, on-demand trace upload

In a centralized approach, instead of the smartphones gathering information to learn whether a user is at risk, it is the central server that identifies the at-risk users and notifies these users' smartphones.

As the central server needs a means to identify users, it must hold a long-term pseudo-identifier and must generate the ephemeral pseudo-identities (${\tt EphIDs}$) to be pushed to the smartphones. As in the decentralized design, these ${\tt EphIDs}$ can be produced and sent to the smartphones in epochs.

The smartphones broadcast their received <code>EphIDs</code> and receive the <code>EphIDs</code> sent by near-by smartphones. Smartphones *locally store all* observed <code>EphIDs</code> together with the corresponding proximity, and duration. See Figure ZZ.

As in the decentralized design, when patients have been diagnosed and are authorized, they can instruct their smartphone to send the recorded list of observations to the server to enable proximity tracing.

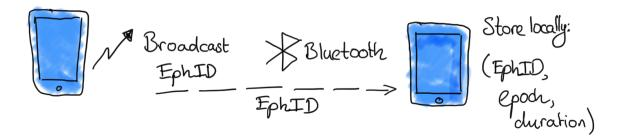


Figure ZZ: Processing and storing of observed Ephids.

Proximity tracing

The proximity tracing process is executed by the backend after a diagnosed patient has made available to the backend their list of observations [(EphID, epoch, duration)] for the relevant period of time. The backend recovers the long-term pseudo-identifiers of the at-risk users from the reported observed EphIDs and triggers a process to identify them. See Figure ZY.

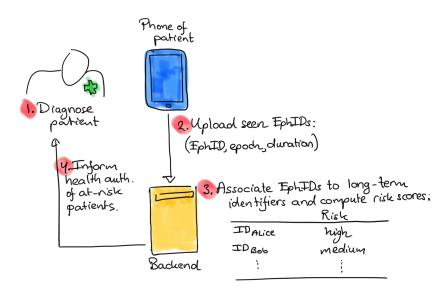


Figure ZY: proximity tracing for centralized design

Interoperability

Because ${\tt EphIDs}$ are generated by the backend, if there exist more than one backend (e.g., one backend per country), each backend can only recover its own long-term pseudo-identifiers. Therefore, if infected people have spent time in another country during the infectious period, the backend will receive observed ${\tt EphIDs}$ collected in that country that it cannot interpret. This means that the centralized design requires a "routing" mechanism to ensure that ${\tt EphIDs}$ are delivered to the backends that can interpret them. Options to achieve this goal can be to include a country code in the ${\tt EphIDs}$, or to broadcast non-interpretable ${\tt EphIDs}$ to all other backends to make sure that it reaches home.

Sharing data with epidemiologists

In the centralized design, the smartphones never learn which contact events correspond to contact events with infected individuals, and therefore cannot provide the relevant information to epidemiologists. To provide this service, the central server must keep all relevant information and share it with researchers.

5.2 Privacy comparison

Interaction graph. The centralized system reveals the interaction graph of each infected user to the backend server. This is by design, as the server maps each time-stamped ephemeral identifier back to a permanent pseudonym to enable contact tracing. The subset of the full interaction graph learned by a server grows quickly as every newly infected user uploads their entire contact history, which can be linked to existing nodes in the graph. Even though the nodes in the graph are pseudonymous, this is a serious privacy concern because graph data is easy to reidentify.

Proximity graph. While in the decentralized design, the proximity graph is only selectively revealed to researchers, the centralised design allows the backend server to learn this

information as well. This violates the privacy requirement about limiting inference to minimum necessary and to authorised entities only.

Location traceability. The decentralized design limits the potential for location tracking to infected users over the course of the infectious period. In the centralised system, access to server-side keys (e.g., the backend itself or law enforcement) enables linking ephemeral <code>EphIDs</code> to the corresponding permanent app identifier and thus tracing/identifying people based on <code>EphIDs</code> observed in the past, as well as tracing people's future movements.

At-risk individuals. In the centralized design, by design, the backend recovers the identity of an at-risk individual so as to be able to notify the health authority. The health authority will naturally learn their identities as they need to be contacted. The epidemiologists learn the same information as in the decentralized approach, and so does an eavesdropper who can monitor the exchange of the phone during at-risk notification.

Infected individuals. The centralised and decentralised contact tracing systems share the inherent privacy limitation that they can be exploited by an eavesdropper to learn whether an individual user got infected and by a tech-savvy user to reveal which individuals in their contact list might be infected now. However, the centralised design does not allow proactive and retroactive linkage attacks by tech-savvy users to learn which contacts are infected because the server never reveals the EphIDs of infected users.

5.3 Security comparison

Fake contact events. Creating fake at-risk events is easy in the centralised design and can be done retroactively by any tech-savvy infected patient. It does not require broadcasting. It suffices to add the target EphIDs to the list of observed events prior to uploading it to the backend.

Suppressing at-risk contacts. Hiding at-risk contacts is possible in any proximity tracing system.

Prevent contact discovery. Any proximity tracing system based on Bluetooth BLE is susceptible to jamming attacks by active adversaries.

5.4 Summary of centralised/decentralised design trade-offs

	Decentralised Low-cost design	Decentralized Unlinkable design	Centralised
Privacy concerns (who can learn what)			
Interaction graph	-	-	Backend / State-level
Proximity graph	Epidemiologist	Epidemiologists	Epidemiologist / Backend / State-level
Location tracking Of infected users	Tech-savvy user During infectious period	-	Backend / State-level Always
Location tracking Of non-infected users	-	-	Backend / State-level Always
At-risk individuals	Tech-savvy user / Eavesdropper	Tech-savvy user / Eavesdropper	Eavesdropper / Backend / State-level
Infected individuals	Tech-savvy user / Eavesdropper	Tech-savvy user / Eavesdropper	Tech-savvy user / Eavesdropper
Percentage infected individuals	Tech-savvy external with antenna	Noisy estimate only Tech-savvy with external antenna	State-level
Security concerns			
Fake contact events	Yes Physical proximity + amplified broadcast (with knowledge of infected EphID)	Yes Physical proximity + amplified broadcast (with knowledge of infected EphID)	Yes Infected tech-savvy user / Backend / State-level
Suppressing at-risk contacts	Yes Tech-savvy user (own contacts only)	Yes Tech-savvy user (own contacts only)	Yes Tech-savvy user / Backend / State-level
Prevent contact discovery	Yes Tech-savvy user + broadcast	Yes Tech-savvy user + broadcast	Yes Tech-savvy user / Backend / State-level

6. Conclusion

In this whitepaper, we have outlined two decentralized designs to perform proximity tracing in a privacy-preserving manner. A key requirement for both designs is to minimize exposure of private data, limiting privacy leakage. One design results in an extremely lightweight system, and the other provides extra privacy properties at a small increase in bandwidth. We have also provided evaluation criteria to assess the level of privacy provided by any proximity tracing solution.

Our decentralized designs rely on smartphones to locally compute the risk for an individual user to have contracted the virus based on exposure to infected people. Data about specific contact events, i.e. interactions between individuals, always remains on users' phones and risk calculation happens locally, according to the guidelines set by the health authorities. In addition, users may voluntarily and privately share data about interactions with infected people (but never contact events itself) with epidemiologists to aid the investigation into the spread of SARS-CoV-2. The decentralised design gives users fine-grained control over the information they share and all data sharing happens under the user's explicit permission.

We have presented criteria for the evaluation of security and privacy aspects of proximity tracing and have thoroughly evaluated our decentralized designs. Both designs scale to a large number of users with minimal local computation and minimal centralization. Compared to a central design in which the backend would compute risks and inform users, our design protects interaction graphs from the backend, and only a determined tech-savvy adversary can learn any extra information besides the one made visible by the app. The centralized system, in comparison, leaks a lot of unnecessary information about contacts to the backend, and requires large amounts of trust in a central entity.

We strongly urge governments, health authorities, and researchers that any deployment of proximity tracing follows a decentralized design similar to our system to avoid the creation of centralized systems that have the potential to become surveillance infrastructures. We are currently working on a reference implementation of the decentralized design which will be released openly during the next weeks.